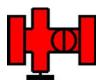
DNVFRS STANDARD FIRE SAFETY PLAN AND PRE-INCIDENT PLAN SYMBOLS



Fire Exit



Sprinkler **Isolation Valve**



Fire Hose in Cabinet




Fire Alarm **Pull Station**



Main Electrical Shut-Off




Fire Department Connection



Fire Extinguisher



Sprinkler **Control Valves**



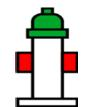
Fire Hydrant - Private



Gas Meter Shut-off



Electrical Hazard or Panel



Fire Hydrant - Public



Hazardous Goods




Oxygen Valve



Fire Department **Entry**



Fire-Fighter Handset



Water Curtain



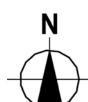
Domestic Water Shut- off



Disabled Symbol



Radiation Hazard



North Symbol



Fire Alarm Annunciator **Panel**



Pull Station for Special Suppression System





Fire Alarm Control Panel



Area of Refuge



Fire Fighter Elevator -Full



Central Alarm and Control Facility



Pressurized Gas Cylinder



Range Hood Suppression System



Fire Safety Plan



Generator



Fire Fighter Elevator -Converted



Standpipe Connection



Air Horn

Fire

Separation



Fire Hose on Rack

First-Aid

Station / Room



Fire Department Key Box



Fire Pump



Roof Hatch



Assembly Area



Main Entry

Updated: October 2024 Document: 6396512